

-	
Please write clearly in b	ock capitals.
Centre number	Candidate number
Surname	
Forename(s)	
Candidate signature	

GCSE ENGLISH LANGUAGE

Paper 2 Writers' viewpoints and perspectives

Wednesday 6 November 2019 Morning

Time allowed: 1 hour 45 minutes

Materials

- For this paper you must have:
- Source A and Source B which are provided as a separate insert.

Instructions

- Answer all questions.
- Use black ink or black ball-point pen.
- Fill in the boxes at the top of this page.
- You must answer the questions in the spaces provided.
- Do not write outside the box around each page or on blank pages.
- If you need extra space for your answer(s), use the lined pages at the end of this book. Write the question number against your answer(s).
- Do all rough work in this book. Cross through any work you do not want to be marked.
- You must refer to the insert booklet provided.
- You must **not** use a dictionary.

Information

- The marks for questions are shown in brackets.
- The maximum mark for this paper is 80.
- There are 40 marks for Section A and 40 marks for Section B.
- You are reminded of the need for good English and clear presentation in your answers.
- You will be assessed on the quality of your reading in Section A.
- You will be assessed on the quality of your writing in Section B.

Advice

- You are advised to spend about 15 minutes reading through the sources and all five questions you have to answer.
- You are advised to plan your answer to Question 5 before you start to write.
- You should make sure you leave sufficient time to check your answers.



For Exam	iner's Use
Question	Mark
1	
2	
3	
4	
5	
TOTAL	



	Section A: Reading		Do not write outside the box
	Answer all questions in this section. You are advised to spend about 45 minutes on this section.		
0 1	Read again the first part of Source A from lines 1 to 5 .		
	Choose four statements below which are true.		
	 Shade the circles in the boxes of the ones that you think are true. Choose a maximum of four statements. If you make an error cross out the whole box. If you change your mind and require a statement that has been of draw a circle around the box. 		
		[4 marks]	
	A Orwell receives the phone call in the afternoon.	0	
	B There is only one police station in the town.	\bigcirc	
	C There are reports of an elephant out of control.	\bigcirc	
	D The sub-inspector expects Orwell to sort out the problem.	0	
	E Orwell is confident he can sort out the problem with the elephant.	0	
	F Orwell is curious about the elephant.	\bigcirc	
	G Orwell takes his rifle to kill the elephant.	0	
	H It takes a very powerful weapon to kill an elephant.	\bigcirc	
			4



0 2	You need to refer to Source A and Source B for this question.	Do not wri outside th box
0 2		
	Both sources describe how the elephants behave.	
	Use details from both sources to write a summary of what you understand about the similar behaviour of the elephants.	
	[8 marks	s]
		—
		—
		_
		—
		_
		—
		—
		_
		_
		—
		—
		_
		—
		_







Extra space				
	Turn over fr	or the next question		
		n the next question	•	



			Do not w outside t
0 3	You now need to refer only to Source A from lines 26 to 35 .		box
	How does the writer use language to describe the crowd of people?	[40 montes]	
		[12 marks]	



Do not write
outside the
box

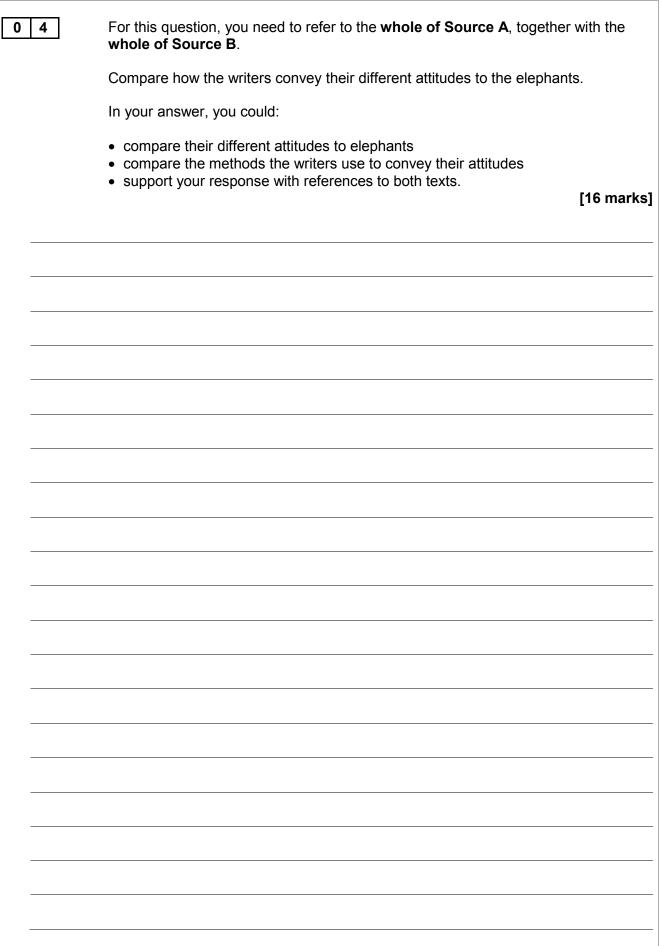






Do not write
outside the
box





Turn over ►



IB/G/Nov19/8700/2



Turn over ►





IB/G/Nov19/8700/2

16

	Section B: Writing
	You are advised to spend about 45 minutes on this section.
	Write in full sentences.
	You are reminded of the need to plan your answer.
	You should leave enough time to check your work at the end.
5	'People protest about the cruelty of keeping animals in captivity, but they seem happy enough to eat meat, keep pets and visit zoos. All animals should be free!'
	Write an article for a magazine in which you explain your point of view on this statement.
	(24 marks for content and organisation
	16 marks for technical accuracy) [40 marks]
You are	advised to plan your answer to Question 5 before you start to write.

Turn over ►





Turn over ►





Do not write outside the box
40





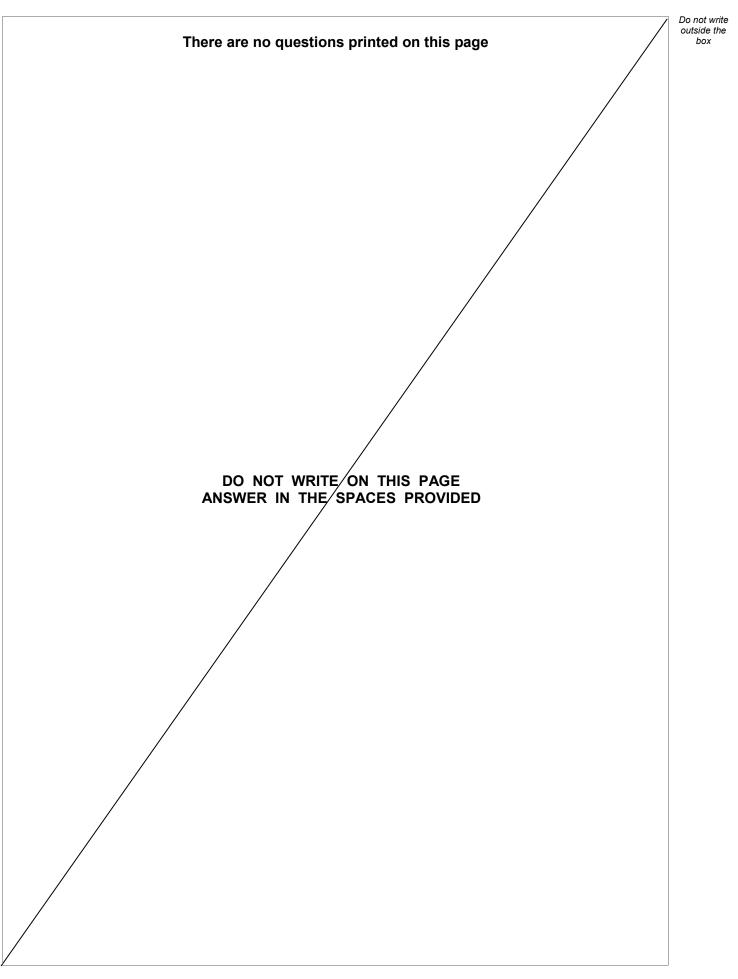


xtra space	Do not outside box



END OF QUESTIONS	







Question number	Additional page, if required. Write the question numbers in the left-hand margin.

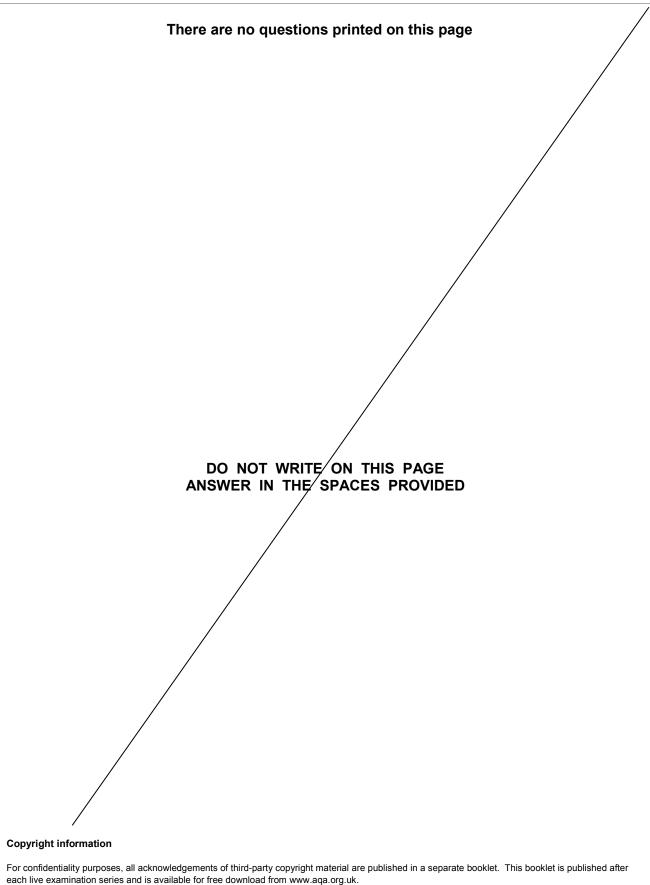


Question number	Additional page, if required. Write the question numbers in the left-hand margin.



Question number	Additional page, if required. Write the question numbers in the left-hand margin.





Permission to reproduce all copyright material has been applied for. In some cases, efforts to contact copyright-holders may have been unsuccessful and AQA will be happy to rectify any omissions of acknowledgements. If you have any queries please contact the Copyright Team.

Copyright © 2019 AQA and its licensors. All rights reserved.





24

IB/G/Nov19/8700/2