

Please write clearly in	block capitals.
Centre number	Candidate number
Surname	
Forename(s)	
Candidate signature	

GCSE ENGLISH LANGUAGE

Paper 1 Explorations in creative reading and writing

Tuesday 4 June 2019 Morning Time allowed: 1 hour 45 minutes

Materials

For this paper you must have:

• Source A – provided as a separate insert.

Instructions

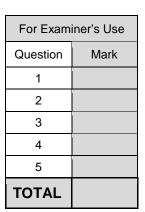
- Answer all questions.
- Use black ink or black ball-point pen.
- Fill in the boxes at the top of this page.
- You must answer the questions in the spaces provided.
- Do not write outside the box around each page or on blank pages.
- If you need extra space for your answer(s), use the lined pages at the end of this book. Write the question number against your answer(s).
- Do all rough work in this book. Cross through any work you do not want to be marked.
- You must refer to the insert booklet provided.
- You must not use a dictionary.

Information

- The marks for questions are shown in brackets.
- The maximum mark for this paper is 80.
- There are 40 marks for **Section A** and 40 marks for **Section B**.
- You are reminded of the need for good English and clear presentation in your answers.
- You will be assessed on the quality of your reading in Section A.
- You will be assessed on the quality of your writing in Section B.

Advice

- You are advised to spend about 15 minutes reading through the source and all five questions you have to answer.
- You are advised to plan your answer to Question 5 before you start to write.
- You should make sure you leave sufficient time to check your answers.





Section A: Reading

Answer **all** questions in this section. You are advised to spend about 45 minutes on this section.

0 1	Read again the first part of the source, from lines 1 to 5.	
	List four things about the motor-van from this part of the source.	[4 marks]
	1	
	2	
	3	
	4	

_



0 2 Look in detail at this extract, from lines 6 to 12 of the source:	
This source cannot be reproduced due to third party copyright reasons.	
How does the writer use language here to describe the Hartop family? You could include the writer's choice of: words and phrases language features and techniques sentence forms. [8 marks]	1
	•
	-
	_
	_
	_
	_
	_
	=
	_
	-
	_
	_
	_
	_
	_
	_





Extra space			

Turn over for the next question



0	3	You now need to think about the whole of the source.	
		This text is from the beginning of a short story.	
		How has the writer structured the text to interest you as a reader?	
		You could write about:	
		 what the writer focuses your attention on at the beginning of the sou how and why the writer changes this focus as the source develops 	ırce
		any other structural features that interest you. [8]	marks]
-			
-			
-			
-			
-			
-			
-			
-			
-			
-			
-			
-			
-			
-			
-			



_	
-	



Turn over ▶

8

,			



0 4	Focus this part of your answer on the second part of the source, from line 34 to the end.
	A student said, 'This part of the story, where Alice is sent back along the road to find what has fallen from the roof and returns with the chrysanthemums, shows how hard and cruel Hartop is, so that all of our sympathy is with Alice.'
	To what extent do you agree?
	In your response, you could:
	 consider whether Alice is treated cruelly by her father evaluate how the writer creates sympathy for Alice support your response with references to the text.
	[20 marks]
-	



Do not write outside the
outside the box
DOX
-
-
=
=
=
=
-
-
 -
=
-
-
-
-
-
-
-





20

Section B: Writing

You are advised to spend about 45 minutes on this section.

Write in full sentences.

You are reminded of the need to plan your answer.


You should leave enough time to check your work at the end.

0 5

Your school or college is asking students to contribute some creative writing for its website.

Either

Describe a market place as suggested by this picture:



or

Write a story with the title 'Abandoned'.

(24 marks for content and organisation 16 marks for technical accuracy) [40 marks]



You are advised to plan your answer to Question 5 before you start to write.



_



Do not write outside the
box





·	

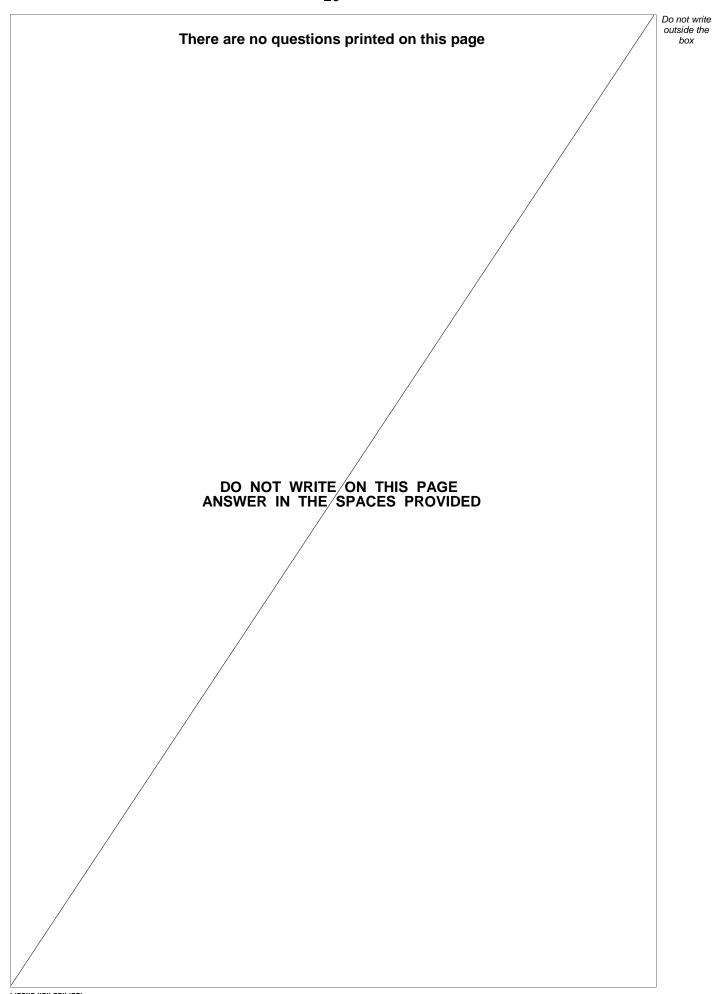


40



extra space		
	END OF QUESTIONS	







Question number	Additional page, if required. Write the question numbers in the left-hand margin.



Question number	Additional page, if required. Write the question numbers in the left-hand margin.



Question number	Additional page, if required. Write the question numbers in the left-hand margin.



There are no questions printed on this page DO NOT WRITE ON THIS PAGE ANSWER IN THE SPACES PROVIDED

Copyright information

For confidentiality purposes, from the November 2015 examination series, acknowledgements of third-party copyright material are published in a separate booklet rather than including them on the examination paper or support materials. This booklet is published after each examination series and is available for free download from www.aqa.org.uk after the live examination series.

Permission to reproduce all copyright material has been applied for. In some cases, efforts to contact copyright-holders may have been unsuccessful and AQA will be happy to rectify any omissions of acknowledgements. If you have any queries please contact the Copyright Team, AQA, Stag Hill House, Guildford, GU2 7XJ.

Copyright © 2019 AQA and its licensors. All rights reserved.





IB/G/Jun19/8700/1